## **MOUNTAIN FACTS**

SKIABLE TERRAIN: 2,000+ skiable acres (810+ hectares LONGEST RUN: 4.6 miles (7.4 km), Galloping Goose

TRAIL DIFFICULTY: 23% Beginner, 36% Intermediate, 41% Advanced/Expert
TOTAL LIFTS: 19 Total: 2 High-Speed Gondolas, 7 High-Speed Quads, 1 Fixed
Quad, 2 Triples, 2 Doubles, 3 Magic Carpets, 2 Surface Lifts
VERTICAL DROP: 4,425 feet (1,349 m)

**LIFT-SERVED VERTICAL DROP:** 3,790 feet (1,155 m)

LIFT CAPACITY: 22,386+ skiers per hour

AVERAGE ANNUAL SNOWFALL: 280 inches (711 cm)

nformation is subject to change. All slopes, trails and lifts are closed to the public outsi perating hours, and are opened and closed at the discretion of Telluride Ski Resort.

# **BE SAFE AND HAVE FUN**

Know the Code — It's Your Responsibility

- 1. Always stay in control. Be able to stop or avoid other people or objects. 2. People ahead of you have the right of way. It is your responsibility to avoid
- them. Moderate your speed according to space.
- 3. You must not stop where you obstruct a trail or are not visible from above. 4. When starting downhill or merging onto another trail, look uphill and yield.
- 5. Use devices to prevent runaway equipment.
- 6. Observe all posted signs and warnings. Keep off closed trails and out of
- 7. Prior to using any lift you must have the knowledge, skills and abilities to safely load, ride and unload.

BE ADVISED THAT A GREEN CIRCLE, BLUE SQUARE OR BLACK DIAMOND TRAIL AT YOUR AREA IS NOT NECESSARILY THE SAME AS A SIMILARLY RATED TRAIL AT TELLURIDE. THE SYSTEM IS A RELATIVE SYSTEM, YOU SHOULD WORK YOUR WAY UP, BEGINNING WITH THE EASIEST TRAILS NO MATTER WHAT YOUR ABILITY LEVEL MAY BE, UNTIL YOU ARE FAMILIAR WITH THE TRAILS HERE AT TELLURIDE SKI RESORT.

#### Colorado Ski Safety Act

The Colorado legislature, recognizing risks that are inherent in the sport, has passed the Colorado Ski Safety Act which provides inherent risks of the sport and relative responsibilities of the "skier" and the ski area. You must obey the Act. Under the Act, any person using the facilities of a ski area is considered a skier. A summary of the inherent

WARNING Under Colorado law, a skier assumes the risk of any injury to person or property resulting from any of the inherent dangers and risks of skiing and may not recover from any ski area operator for any injury resulting from any of the inherent dangers and risks of skiing, including: changing weather conditions; bare spots; rocks; stumps; trees: collisions with natural objects, man-made objects, or other skiers: variations in terrain: failure of skiers to ski within their own abilities: as well as cliffs, extreme terrain, jumps and freestyle terrain

Extreme Terrain contains cliffs, very steep slopes as well as rocks and other hazards. Skiing or boarding Extreme Terrain is for EXPERTS ONLY.

Freestyle Terrain Areas are designated with an orange oval and may contain jumps, hits, ramps, banks, fun boxes, jibs, rails, half pipes, quarter pipes, snowcross, bump terrain and other constructed or natural terrain features. Prior to using Freestyle Terrain, you are responsible for familiarizing yourself with Freestyle Terrain and obeying all instructions, warnings and signs, Freestyle skills require maintaining control on the ground and in the air. Use of Freestyle Terrain exposes you to the risk of serious injury or death. Inverted aerials are not

#### Ski Area Boundary/Backcountry Warning

WARNING. FOR YOUR PROTECTION. Pursuant to the Colorado Ski Safety Act, Telluride Ski Resort assumes no responsibility for the safety and welfare of skiers/snowboarders going beyond the ski area boundary. Areas beyond the ski area boundary are not patrolled or maintained. Avalanche danger and other hazards exist. You are solely responsible for your safety and welfare. Rescue in the backcountry, if available, will be costly and may

Individuals may only access USFS land from designated backcountry access points through gates that are located and managed at the discretion of the USFS. Location of the access gates may change at any time. Once a skier exits the ski area boundary, the ski area and its ski patrol have no duty to provide care and rescue services to any skier, snowboarder or hiker. Persons using the backcountry access gates assume any and all risks and dangers associated with backcountry access, including serious bodily injury and/or death. Violation of boundary policy will result in loss of skiing privileges and removal from the ski resort.

Lift Safety. Be advised, a person cannot board a lift CAUTION – Deep snow or tree wells can expose you to the unless they have sufficient physical dexterity, ability and risk of snow immersion injuries or fatalities. Educate knowledge to use such lift safely, or until that person yourself on how to reduce the risks and ALWAYS SKI OR has asked for and received sufficient information to use the lift safely. No person may use a lift or any ski trail when under the influence of drugs or alcohol.

skiing will not be tolerated and may result in removal

Unhill In-season Access: Uphill access is only permitted on ski trails in the Lift 10 "Sunshine" pod, with the exception of Sundance Ski Trail, during hours from 8:00am-4:00pm. Authorized uphill activities include Nordic skiing, snowshoeing, uphill skinning, trail walking and running. Fat tire biking, uphill skinning, snowshoeing, trail walking, running and Nordic skiing are permitted in the same area after the ski operations at 4:30pm until 10:00pm. Users do so at their own risk. Uphill access on the rest of Telluride Ski

RIDE WITH A PARTNER

WARNING: Risk of Avalanche - While snow safety and avalanche mitigation efforts help reduce the risk of **Slow Zones.** Certain areas (indicated in yellow on the avalanches, avalanches and snow slides may occur map) are designated as SLOW ZONES. Observe all at ski areas, both inside and outside of the posted posted slow areas by maintaining a speed no faster boundaries. Avalanches are a risk of the sport due than the flow of surrounding traffic. Fast and aggressive to the nature of snow and its application on steep, mountainous terrain. Become educated on how to reduce the risk of injury or death from avalanches through your own actions and awareness. For additional information on the risks and prevention of avalancherelated injuries or death, visit avalanche.state.co.us.



FOR MORE INFORMATION: TellurideSkiResort.com/Safety

**Drones Prohibited.** 

Unmanned aerial drone use by guests or the media is prohibited without prior written approval of



#### **NUMBERS TO KNOW**

General Information 800.788.8581	
Ski & Snowboard School 970.728.7414	
Ticket Office 970.728.7517	
Guest Services 970.728.7575	
Ski Patrol 970.728.7585	
Adaptive Ski Program 970.728.5010	
Dublic Cofety 070 720 7560	

# **MAP KEY**

- 🗐 Free Bus Stop
- 🔒 Lost & Found

- Picnic Area
- - TIcket Office

Pedestrlan Crossing

Skl & Snowboard

Mordlc

Magic Carpet/ Learning Cente

# LIFT INFORMATION

# LIFT # / Approximate Ride Time / Vertical Rise

# 1 CHONDOLA, 4 mins, 385 ft

- 2 COMP HILL, 4 mins, 355 ft
- 4 VILLAGE EXPRESS, 6 mins, 1,245 ft
- **6 POLAR QUEEN EXPRESS,** 5 mins, 935 ft
- **6 APEX,** 6 mins, 1,145 ft
- **1 LIFT 7,** 10 mins, 1,845 ft
- **8 OAK STREET,** 5.5 mins, 1,055 ft
- **9 PLUNGE,** 12.5 mins, 2,125 ft
- **10** SUNSHINE EXPRESS, 10.5 mins, 1,735 ft
- **11 UTE PARK EXPRESS,** 4 mins, 275 ft
- 12 PROSPECT EXPRESS, 5 mins, 1,050 ft
- (13) LYNX, 2 mins, 30 ft
- **4 GOLD HILL EXPRESS,** 4 mins, 1,475 ft
- (15) **REVELATION**, 4 mins, 783 ft

CARPETS, 2 mins, 10-30 ft

**GONDOLA\*,** 7.5 mins, 1,790 ft

ELLURIDE STATION TO SAN SOPHIA STATION GONDOLA\*, 5 mins, 1,000 ft

SAN SOPHIA STATION TO MTN. VILLAGE STATION

GONDOLA\*. 3.5 mins. --MTN. VILLAGE STATION TO MARKET PLAZA

\*A lift ticket is required to ski and snowboard on Telluride Ski Resort via the Gondola. Gondola transportation between the town of Telluride, Mountain Village and Market Plaza is free.

#### SKI AREA OPERATING HOURS\*

Lifts 1 (Chondola), 4, 7 & 10	.9:00am-4:00pm
Lifts 5, 6 & 9	.9:00am-3:30pm
Lift 8	.9:00am-1:30pm
Lifts 11, 12, 13, 14 & 16	.9:15am-3:15pm
Gondola	.9:00am-4:00pm

\*Schedules subject to change, including possible one-hour shift forward for lift opening and closing times for Daylight Saving Time.

# **PUBLIC TRANSPORTATION HOURS**

permit from the U.S. Forest Service

For more information visit TownOfMountainVillage.com/Gondola

# LELLURIDE

# TELLURIDE

TellurideSkiResort.com 800.778.8581

A SPECIAL THANKS TO OUR RESORT PARTNERS



reserve your space! 970.728.2719 seasonal boot and ski storage. Call us to Two convenient locations for overnight or

# STOPESIDE SKI VALET AND LOCKERS

turther information, we are happy to help! 970.728.7575 any questions you may have. Whether it is a Lost & Found item, or for a tour or around Mountain Village for a friendly face to answer our Guest Services Hosts, with their Gold Jackets on the mountain Get to know the resort by joining us on a free mountain tour. Look for

GUEST SERVICES | LOST & FOUND



# PALMYRA PEAK & BLACK IRON BOWL





**Unlock Your Vacation's Potential** – A private lesson with a pro is the best way to improve your skills on the mountain. Accomplish what you want at the time you want. Reservations 970.728.7414 or lessons@telski.com.



Children's Adventures – Our Children's Center creates a safe, fun and educational environment for your kids. Skiers: ages 3–14. Snowboarders: ages 5-14. Reservations 970.728.7414 or TellurideSkiSchool.com.



**Cubs Camp Nursery and Daycare** – Located in Mountain Village next to the Ticket Office, our nursery offers toys, games, infant gyms, crib rooms, and professional caretakers. Open 8:30am-4:30pm every day. Reservations 970.728.7531.

FOR MORE INFORMATION:

970.728.7414 | TellurideSkiSchool.com



# **TERRAIN PARKS**

**Ute Park** – Offering small and medium features for all ability levels. Located off Ute Park Express (Lift 11).

**Hoot Brown Park** – Riders can choose a variety of different lines within this one park based on ability level. The latest jibs, boxes, jumps and other medium and large features located just off the Gondola/Village Express (Lift 4).

# **RESORT DINING**



Allred's (10,551 ft) Experience Allred's breathtaking views, exquisite cuisine, one of the greatest wine lists in the country, and Telluride's finest après ski. Allred's is located at San Sophia Station at the top of the Gondola. rvations 970.728.7474.

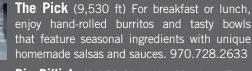


Alpino Vino (11,966 ft) Ski or ride t North America's highest elevation fine dining restaurant atop the See Forever run, at nearly 12,000 feet! Enjoy delicious soups, sandwiches and antipasti plates and a world-class list of exquisite wines. Ride our Snow Coach to an

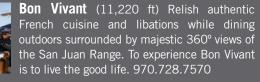
exclusive dinner at the highest wine bar in ski country. Ages 21+, servations required. 970.728.7560



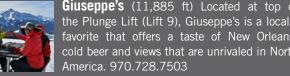
Altezza (9,500 ft) Casual mountain dining wit regionally-sourced ingredients and panoramic sunset views of Mt. Wilson. Offering breakfast, midday and dinner menus—served up with Telluride's signature hospitality. 970.728.2525













Siam Talay Grille (9,545 ft) Blending the reshest ingredients with Asian spices and nerbs, Siam's dishes will awaken your taste ds with the exotic flavors of Thai cuisine



Tomboy Tavern (9,530 ft) The slopeside favorite at the foot of Village Express Lift (4) features delicious burgers, chili, sandwiches during the day, upscale dining in the evenings vith an extensive wine list. Then late night fun



High Camp Warming Hut (11,815 ft) Top of Prospect Express (Lift 12) is the launching point of Telluride's hike-to terrain. Before you embark, fuel up with some hot drinks, soups and snacks. 970.728.7677

## LODGING



**Telluride Resort Reservations** The official central reservations of Telluride Ski & Golf Resort. For Telluride's best

lodging, ski, golf and spa packages, visit

# The Peaks Resort & Spa

TellurideSkiResort.com/Stay



Resort & Spa

Enjoy ski-in/ski-out accommodations, spectacular views, and a wide selection of comfortable rooms, suites and penthouses. Exceptional amenities include Altezza restaurant, ski valet, fitness center, indoor/ outdoor pool and lap pool, full-service spa and salon. ThePeaksResort.com

#### Inn at Lost Creek



Award-winning luxury boutique hotel with a premier location, one of Telluride's best restaurants, and outstanding customer service. InnatLostCreek.com

855.266.9407 | TellurideSkiResort.com/Stay



Scan a QR code with your phone to download the Telluirde App, or visit TellurideSkiResort.com/App.



App Store





